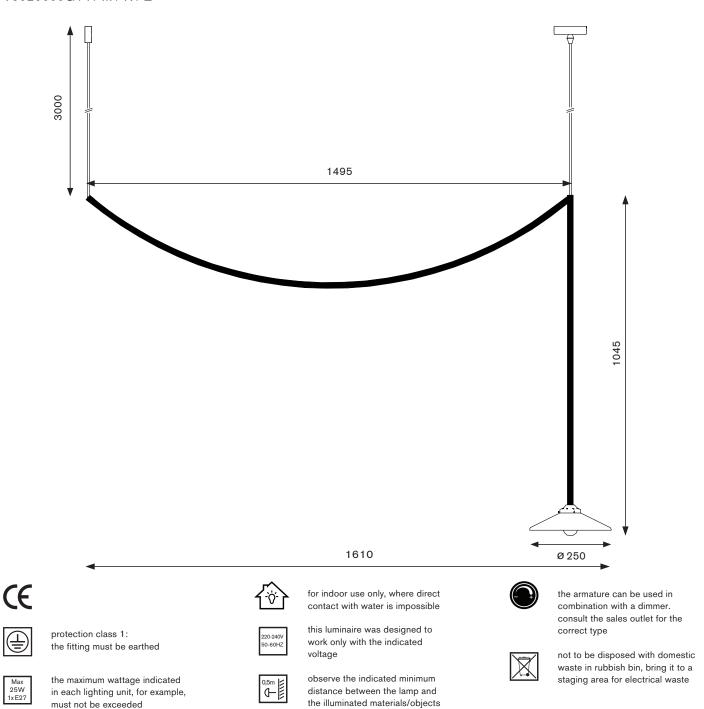
instruction manual ceiling lamp n°4

valerie objects

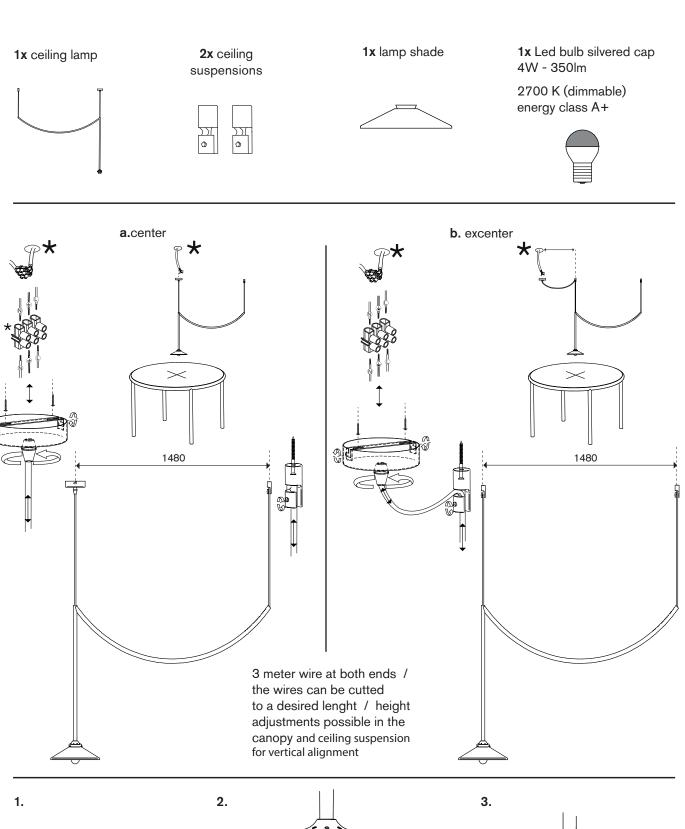
V9020600G/I/M/R/Z

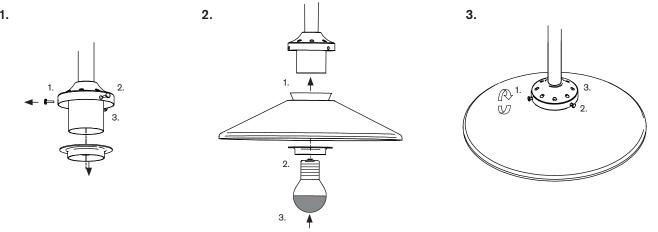


safety directions

Please study the instruction manual carefully before installing or using this product. Keep this user manual for further reference / two persons needed for installation.

- 1. The luminaires may only be installed by authorized and qual ed technicians according valid regulations for electrical istallation.
- 2. Maintenance of the luminaires is limited to their surfaces. During maintenance no moisture can come into contact with any areas of the terminal connections or voltage control parts.
- 3. Take account of the minimal separation distance from other objects and the room required around the fitting.
- 4. If in any doubt, consult a professional, taking local installation requirements into account. Some countries stipulate that lighting may be installed only by registered installers.
- When replacing a lamp, wait for it to cool, for a minimum of 5 minutes.
- 6. Clean with a clean, dry cloth or brush, use no solvents or abrasives. Avoid dampness on all electrical components.
- 7. Take account of all available technical information.
- 8. If the external exible cable or cord of this luminaire is damaged, it shall be exclusively replaced by the manufaturer or his service agent or a similar qual ed person in order to avoid a hazard.





www.valerie-objects.com